

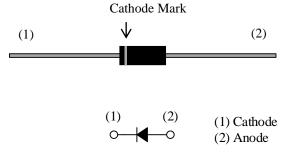
### Description

The SHV-02JN, SHV-05J, and SHV-06JN are high voltage rectifier diodes for the ignition coil of automotive electronics unit, and have high surge capability.

### Features

- $T_J = 175 \ ^{\circ}C$  Capability
- Suitable for High Reliability and Automotive Requirement
- High Surge Capability
- Flammability: Equivalent to UL94V-0
- Bare Leads: Pb-free (RoHS Compliant)

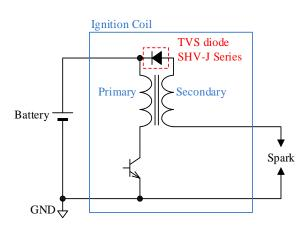
# Package Axial



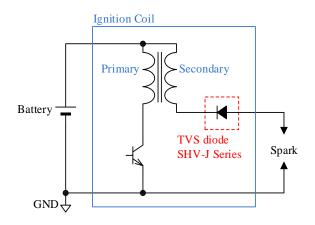
Not to scale

## **Typical Application**

• Typical Application 1



• Typical Application 2



## **Selection Guide**

• Characteristics

Product	V <sub>RM (max.)</sub>	I <sub>RSM</sub>	Typical Application
SHV-02JN	1 kV		1
SHV-05J	2.5 kV	30 mA	1 and 2
SHV-06JN	3 kV		2

• Package

Product	Body Diameter (mm)	Body Length (mm)	Lead Width (mm)		
SHV-05J	φ2.5	5.0	φ0.5		
SHV-02JN	m) 5	6.5	<i>a</i> 0.5		
SHV-06JN	φ2.5	0.5	φ0.5		

## Application

• Ignition coil of automotive electronics unit

### Contents

Description1
Contents2
Absolute Maximum Ratings3
Electrical Characteristics4
Mechanical Characteristics4
SHV-02JN Characteristic Curves5
SHV-05J Characteristic Curves6
SHV-06JN Characteristic Curves7
Physical Dimensions8
Marking Diagrams9
Important Notes 10

## SHV-02JN, SHV-05J, SHV-06JN

### **Absolute Maximum Ratings**

### Unless otherwise specified, $T_A = 25 \ ^{\circ}C$ .

Parameter	Symbol	Conditions	Rating	Unit	Remarks
			1		SHV-02JN
Repetitive Peak Reverse Voltage	V <sub>RM</sub>		2.5	kV	SHV-05J
			3		SHV-06JN
Peak Pulse Reverse Current	I <sub>RSM</sub>	See Figure 1, single pulse	30	mA	
Average Forward Current	I <sub>F(AV)</sub>	_	30	mA	
Surge Forward Current	I <sub>FSM</sub>	Half cycle sine wave, positive side, 10 ms, 1 shot	3	А	
Junction Temperature	TJ	_	-40 to 175	°C	
Storage Temperature	T <sub>STG</sub>		-40 to 175	°C	

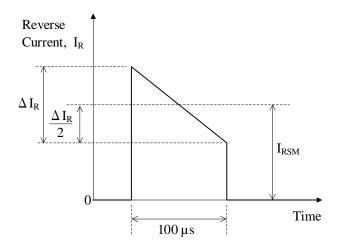


Figure 1. Definition of Peak Pulse Reverse Current, IRSM

## SHV-02JN, SHV-05J, SHV-06JN

### **Electrical Characteristics**

Unless otherwise specified,  $T_A = 25$  °C.

Parameter	Symbol	Conditions	Min.	Тур.	Max.	Unit	Remarks
Forward Voltage Drop	V <sub>F</sub>	I <sub>F</sub> = 10 mA	_		2	V	SHV-02JN
			_	—	5		SHV-05J
				—	6		SHV-06JN
Reverse Leakage Current	I <sub>R</sub>	$V_R = V_{RM}$		—	10	μΑ	
Breakdown Voltage	Vz	$I_Z = 100 \ \mu A$	1.1		2	kV	SHV-02JN
			2.6	—	5		SHV-05J
			3.2		6		SHV-06JN

## **Mechanical Characteristics**

Parameter	Conditions	Min.	Тур.	Max.	Unit	Remarks
Package Weight			0.16	_	g	SHV-05J
		_	0.17	_	g	SHV-02JN SHV-06JN

### SHV-02JN Characteristic Curves

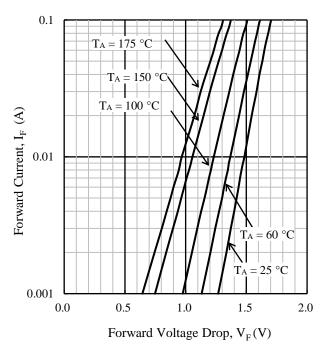


Figure 2. I<sub>F</sub> vs. V<sub>F</sub> Typical Characteristics

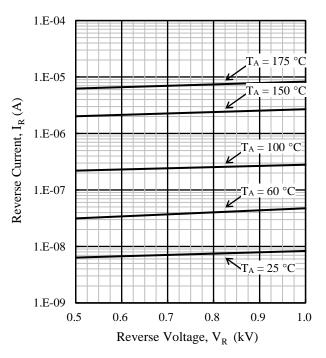


Figure 3. I<sub>R</sub> vs. V<sub>R</sub> Typical Characteristics

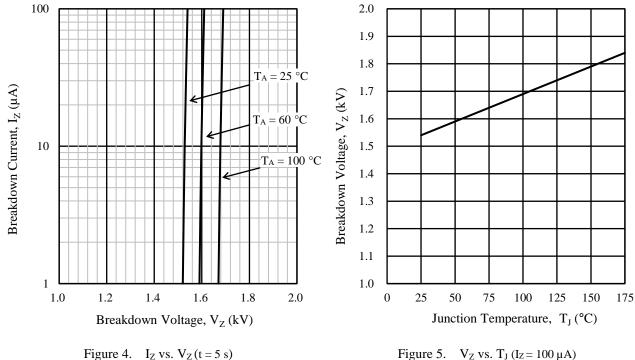


Figure 5.  $V_Z$  vs.  $T_J$  ( $I_Z = 100 \mu A$ )

### SHV-05J Characteristic Curves

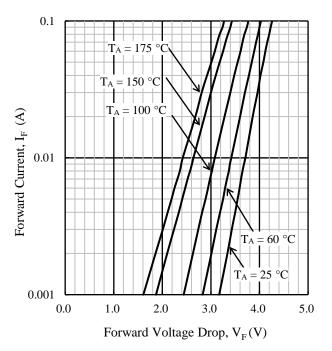


Figure 6. I<sub>F</sub> vs. V<sub>F</sub> Typical Characteristics

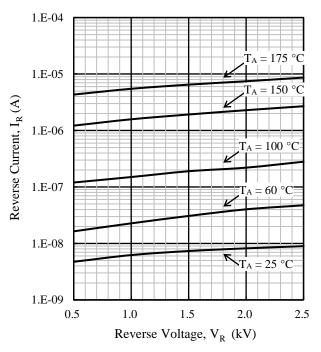


Figure 7. I<sub>R</sub> vs. V<sub>R</sub> Typical Characteristics

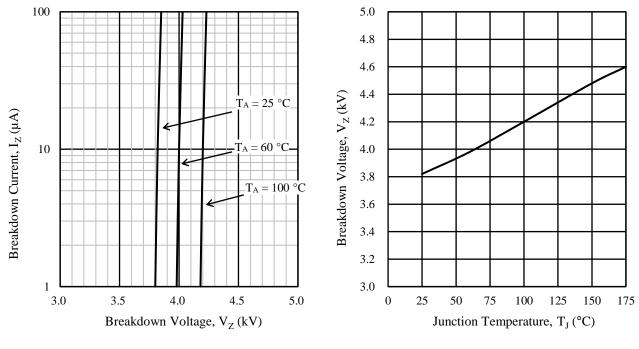



Figure 8.  $I_Z$  vs.  $V_Z$  (t = 5 s)



### **SHV-06JN Characteristic Curves**

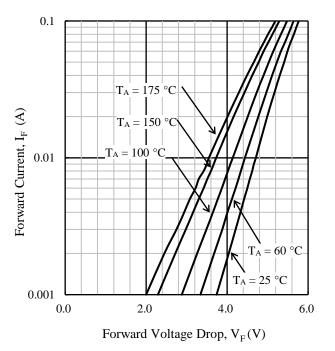


Figure 10. I<sub>F</sub> vs. V<sub>F</sub> Typical Characteristics

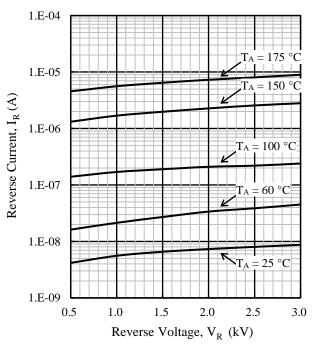


Figure 11. I<sub>R</sub> vs. V<sub>R</sub> Typical Characteristics

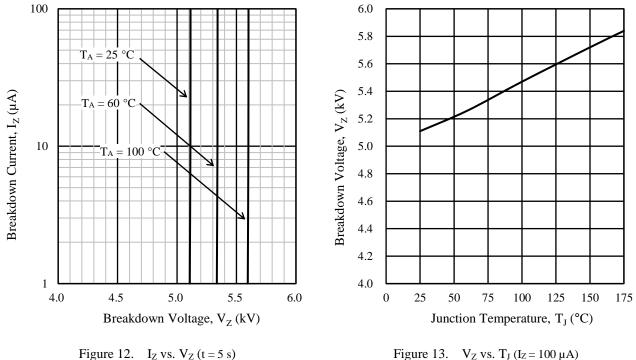
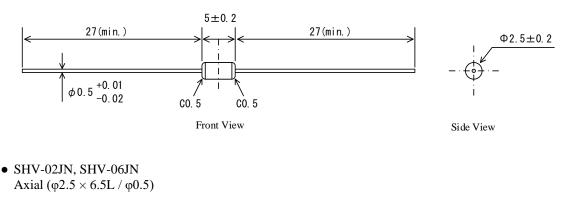
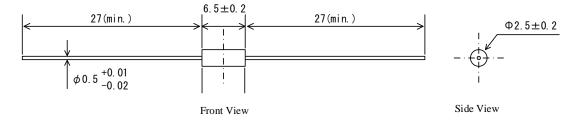


Figure 13.  $V_Z$  vs.  $T_J$  (Iz = 100  $\mu$ A)

### **Physical Dimensions**

- SHV-05J
  - Axial ( $\varphi 2.5 \times 5L / \varphi 0.5$ )





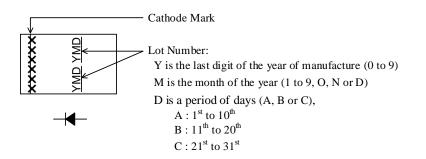
### NOTES:

- Dimensions in millimeters
- Bare leads: Pb-free (RoHS compliant)
- Dimensions do not include gate burrs.
- High voltages are applied to the products. To prevent creepage discharge and improve moisture resistance, it is required to coat the product with resin after mounting it on a board (after coating).
- When soldering the products, it is required to minimize the working time within the following limits:
  Flow: 260 °C / 10 s, 1 time
  Soldering Lange 250 °C / 2.5 s, 1 time

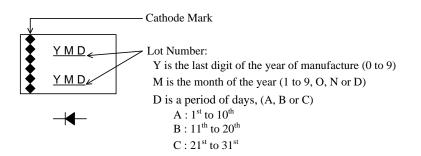
Soldering Iron: 350  $^{\circ}$ C / 3.5 s, 1 time (Soldering should be at a distance of at least 1.5 mm from the body of the products.)

## **Marking Diagrams**

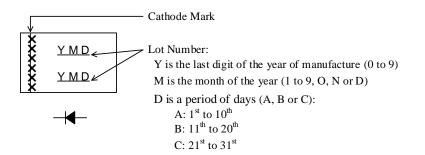
• SHV-05J Axial ( $\varphi 2.5 \times 5L / \varphi 0.5$ )



• SHV-02JN Axial (φ2.5 × 6.5L / φ0.5)



• SHV-06JN Axial ( $\varphi 2.5 \times 6.5L / \varphi 0.5$ )



#### **Important Notes**

- All data, illustrations, graphs, tables and any other information included in this document (the "Information") as to Sanken's products listed herein (the "Sanken Products") are current as of the date this document is issued. The Information is subject to any change without notice due to improvement of the Sanken Products, etc. Please make sure to confirm with a Sanken sales representative that the contents set forth in this document reflect the latest revisions before use.
- The Sanken Products are intended for use as components of general purpose electronic equipment or apparatus (such as home appliances, office equipment, telecommunication equipment, measuring equipment, etc.). Prior to use of the Sanken Products, please put your signature, or affix your name and seal, on the specification documents of the Sanken Products and return them to Sanken. When considering use of the Sanken Products for any applications that require higher reliability (such as transportation equipment and its control systems, traffic signal control systems or equipment, disaster/crime alarm systems, various safety devices, etc.), you must contact a Sanken sales representative to discuss the suitability of such use and put your signature, or affix your name and seal, on the specification documents of the Sanken Products and return them to Sanken, prior to the use of the Sanken Products. The Sanken Products are not intended for use in any applications that require extremely high reliability such as: aerospace equipment; nuclear power control systems; and medical equipment or systems, whose failure or malfunction may result in death or serious injury to people, i.e., medical devices in Class III or a higher class as defined by relevant laws of Japan (collectively, the "Specific Applications"). Sanken assumes no liability or responsibility whatsoever for any and all damages and losses that may be suffered by you, users or any third party, resulting from the use of the Sanken Products in the Specific Applications or in manner not in compliance with the instructions set forth herein.
- In the event of using the Sanken Products by either (i) combining other products or materials or both therewith or (ii) physically, chemically or otherwise processing or treating or both the same, you must duly consider all possible risks that may result from all such uses in advance and proceed therewith at your own responsibility.
- Although Sanken is making efforts to enhance the quality and reliability of its products, it is impossible to completely avoid the occurrence of any failure or defect or both in semiconductor products at a certain rate. You must take, at your own responsibility, preventative measures including using a sufficient safety design and confirming safety of any equipment or systems in/for which the Sanken Products are used, upon due consideration of a failure occurrence rate and derating, etc., in order not to cause any human injury or death, fire accident or social harm which may result from any failure or malfunction of the Sanken Products. Please refer to the relevant specification documents and Sanken's official website in relation to derating.
- No anti-radioactive ray design has been adopted for the Sanken Products.
- The circuit constant, operation examples, circuit examples, pattern layout examples, design examples, recommended examples, all information and evaluation results based thereon, etc., described in this document are presented for the sole purpose of reference of use of the Sanken Products.
- Sanken assumes no responsibility whatsoever for any and all damages and losses that may be suffered by you, users or any third party, or any possible infringement of any and all property rights including intellectual property rights and any other rights of you, users or any third party, resulting from the Information.
- No information in this document can be transcribed or copied or both without Sanken's prior written consent.
- Regarding the Information, no license, express, implied or otherwise, is granted hereby under any intellectual property rights and any other rights of Sanken.
- Unless otherwise agreed in writing between Sanken and you, Sanken makes no warranty of any kind, whether express or implied, including, without limitation, any warranty (i) as to the quality or performance of the Sanken Products (such as implied warranty of merchantability, and implied warranty of fitness for a particular purpose or special environment), (ii) that any Sanken Product is delivered free of claims of third parties by way of infringement or the like, (iii) that may arise from course of performance, course of dealing or usage of trade, and (iv) as to the Information (including its accuracy, usefulness, and reliability).
- In the event of using the Sanken Products, you must use the same after carefully examining all applicable environmental laws and regulations that regulate the inclusion or use or both of any particular controlled substances, including, but not limited to, the EU RoHS Directive, so as to be in strict compliance with such applicable laws and regulations.
- You must not use the Sanken Products or the Information for the purpose of any military applications or use, including but not limited to the development of weapons of mass destruction. In the event of exporting the Sanken Products or the Information, or providing them for non-residents, you must comply with all applicable export control laws and regulations in each country including the U.S. Export Administration Regulations (EAR) and the Foreign Exchange and Foreign Trade Act of Japan, and follow the procedures required by such applicable laws and regulations.
- Sanken assumes no responsibility for any troubles, which may occur during the transportation of the Sanken Products including the falling thereof, out of Sanken's distribution network.
- Although Sanken has prepared this document with its due care to pursue the accuracy thereof, Sanken does not warrant that it is error free and Sanken assumes no liability whatsoever for any and all damages and losses which may be suffered by you resulting from any possible errors or omissions in connection with the Information.
- Please refer to our official website in relation to general instructions and directions for using the Sanken Products, and refer to the relevant specification documents in relation to particular precautions when using the Sanken Products.
- All rights and title in and to any specific trademark or tradename belong to Sanken and such original right holder(s).